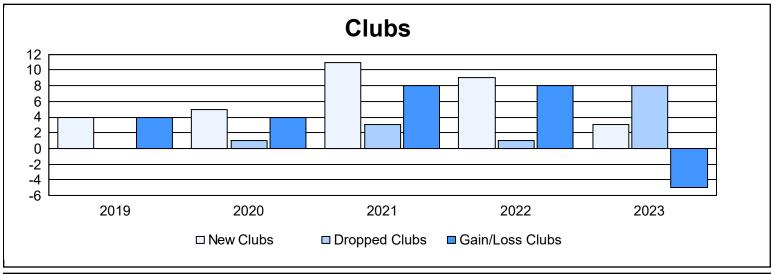
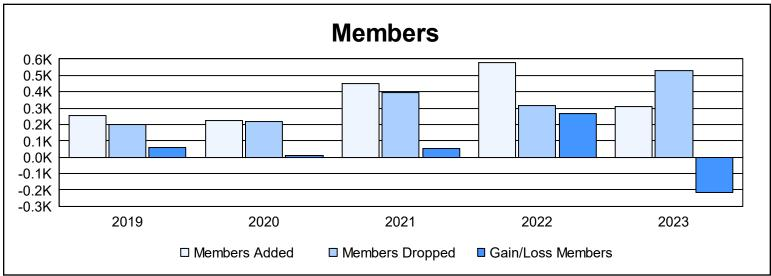
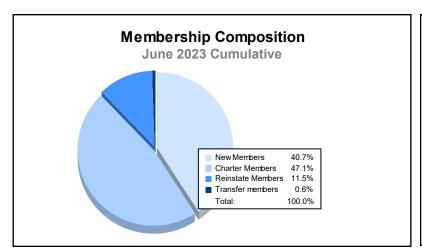
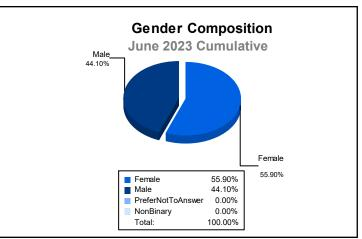
District R 1 As of June 2023 Cumulative

Year	New Clubs	Dropped Clubs	Gain/ Loss Clubs	New Members	Charter Members	Reinstate Members	Transfer Members	Total Member Added	Total Members Dropped	Gain/ Loss Members
2018-2019	4	0	4	116	129	11	1	257	198	59
2019-2020	5	1	4	116	96	13	2	227	217	10
2020-2021	11	3	8	210	232	6	2	450	398	52
2021-2022	9	1	8	294	262	21	1	578	313	265
2022-2023	3	8	-5	127	147	36	2	312	529	-217
Average	6	3	4	173	173	17	2	365	331	34









MBR0065 Page 2 of 2 5/10/2024 0:27:00PM